

### **UK AMBASSADOR AND GLOBAL TRAINER**

### FRESHDENTAL CLINIC & INSTITUTE BY MONIK VASANT

@drmonik @freshdental\_by\_mv

www.freshdental.co.uk www.monikvasant.co.uk 020 7837 5523



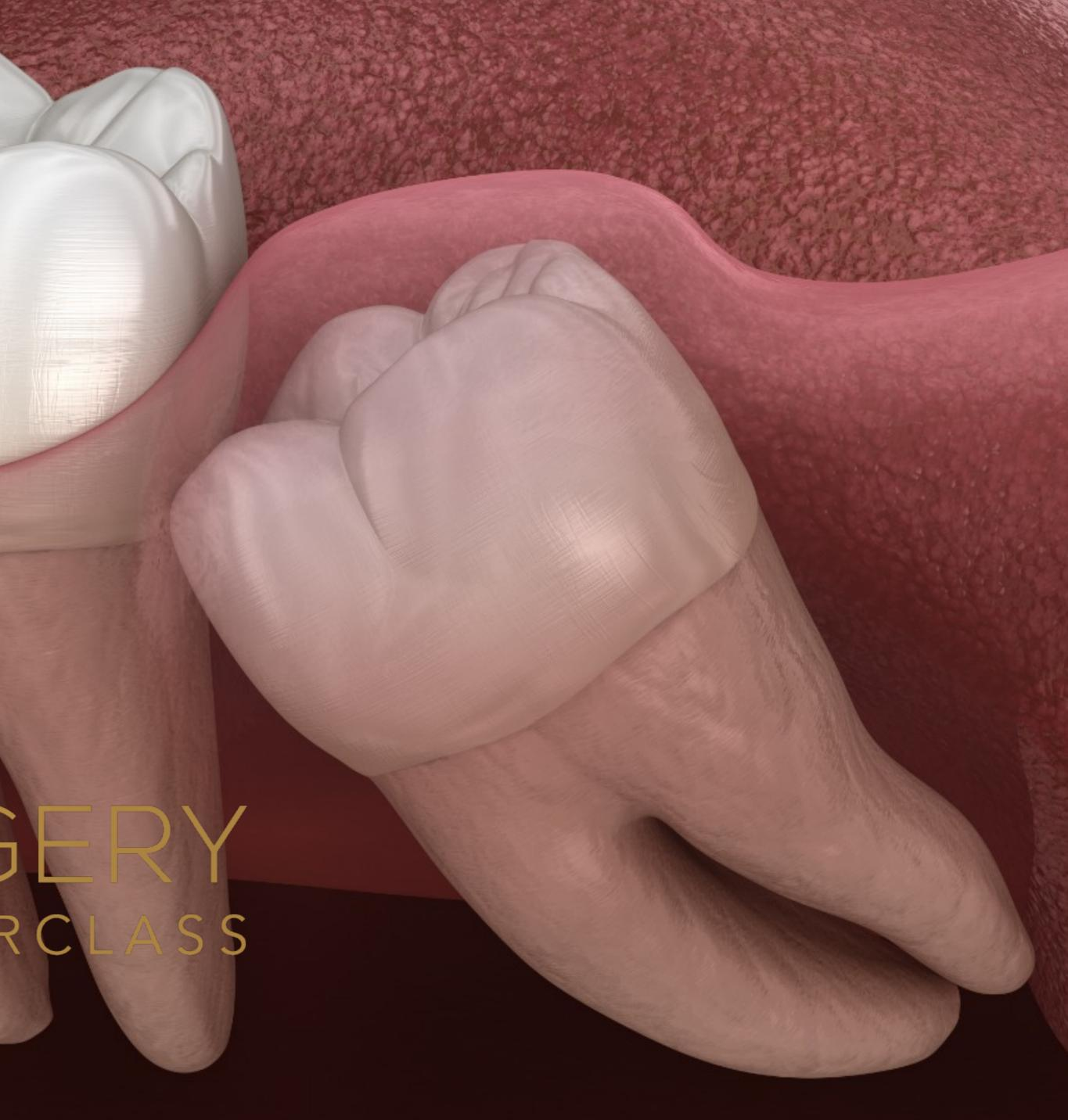


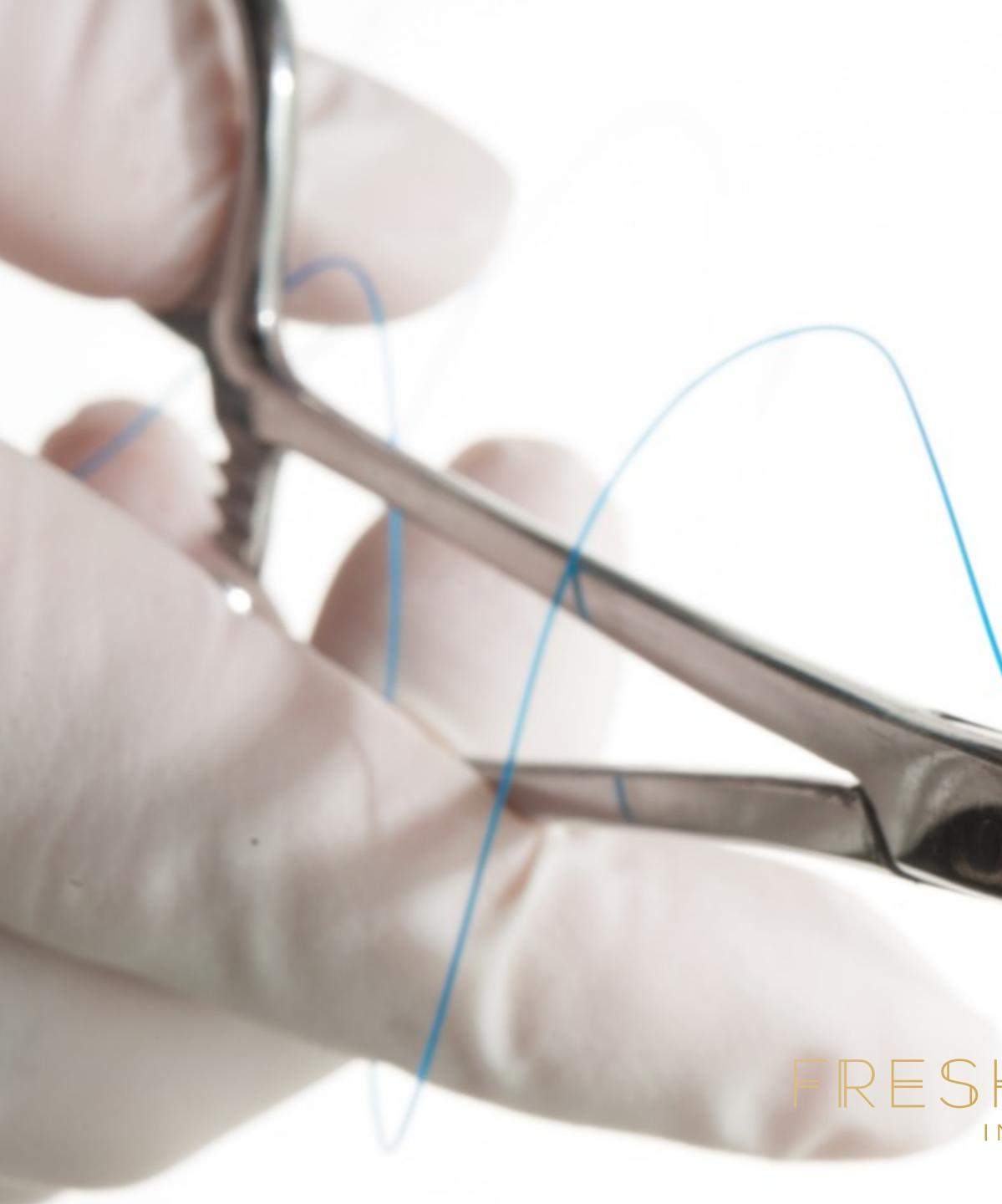






# TOTALLY SURGERY MASTERCI



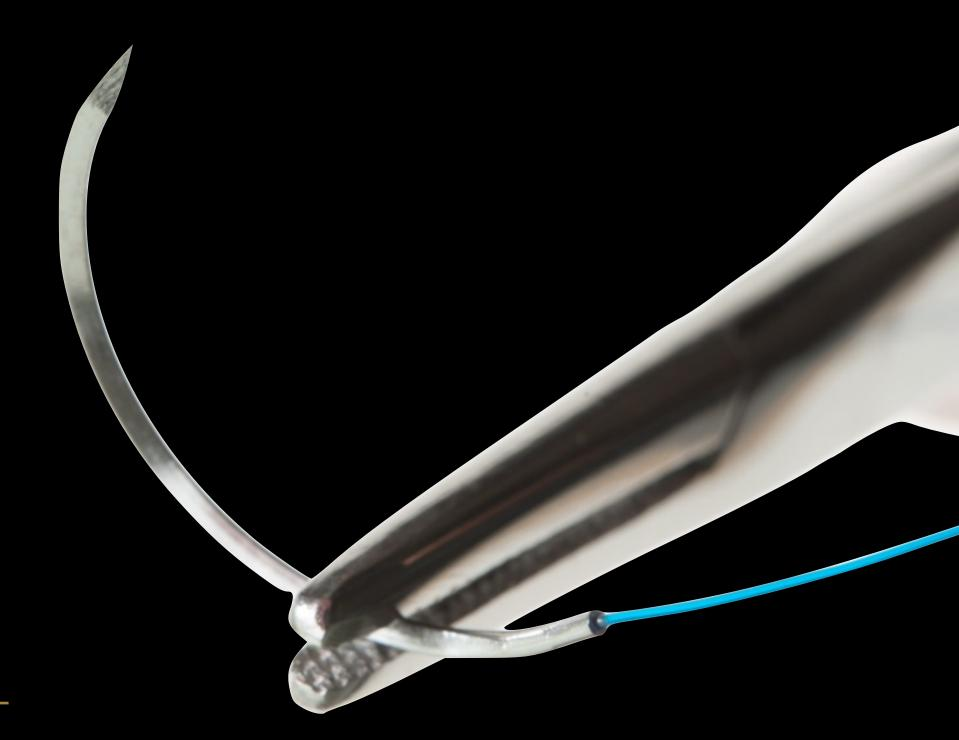


### RESHDENTAL











### FRESHDENTAL INSTITUTE



### Dr Christian Waith

### **BDS Hons MFDS**


Christian has a special interest in oral surgery and implantology and has limited his practice to this for the past fifteen years. He graduated with honours from Manchester University in 2002 where he also won the Edgar Houghton restorative prize and the BDA Young Clinician award. Following his VT year he worked as a member of the Central Manchester maxillofacial team for three years.

His maxillofacial work continued at locum registrar level of training for a year at Walsgrave (Coventry) and the Royal Shrewsbury Hospital. After eighteen months as a Staff Grade (OMFS) at the Countess of Chester he became Speciality Dentist in Oral Surgery at Manchester Royal Infirmary and Manchester Dental Hospital. He subsequently became a clinical teaching fellow and lecturer in oral surgery and sedation to MSc and undergraduate students. He currently also leads his local NHS oral surgery teaching, providing help for FDs and GDPs

Chris is a SAAD qualified sedationist. He is a member of the BDA, BAOS, SAAD, ITI and ADI.







By the end of the course each participant will be able to-

-Confidently assess a patient's suitability for surgery and where the best place for that would be -Discuss medications with patients (those taken regularly and those we might prescribe) -Plan and carry out a simple extraction but also know how to progress comfortably on to surgical extraction -Use conservative surgical techniques to help preserve sockets and understand the different materials available to help achieve this -Competently assess an impacted tooth, to understand how to talk about this with a patient and when suitable how to plan the surgery to remove it

### Aims-

-Common reasons that GDPs refer patients

-Theory and practical on the surgical skills that will allow consistent performance of both non surgical and surgical extractions

-Essential anatomy

-Instrumentation and how to use them optimally

-Sectioning, flap design, flap raising, bone removal and suturing

-Preventing complications but also how to deal with them when they occur including OACs, fractured tuberosities and displaced root.

-Socket preservation as a pre-implant therapy

-Analysing impactions/ectopic teeth, the planing and execution to remove them -Understanding and prescribing medications

-Assessing suitability for surgery and where the best place for it would be



A two day intensive hands-on oral surgery masterclass using pig heads and models supplemented with online blended learning





